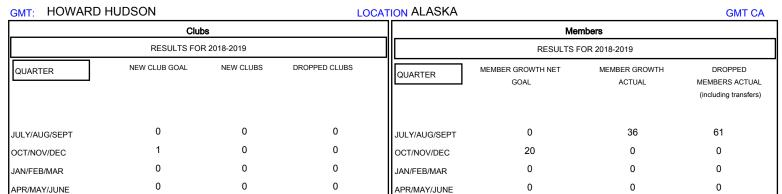
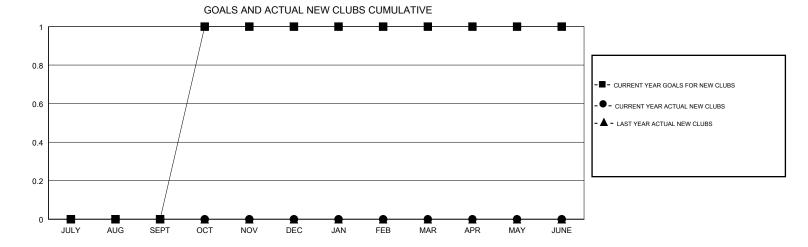


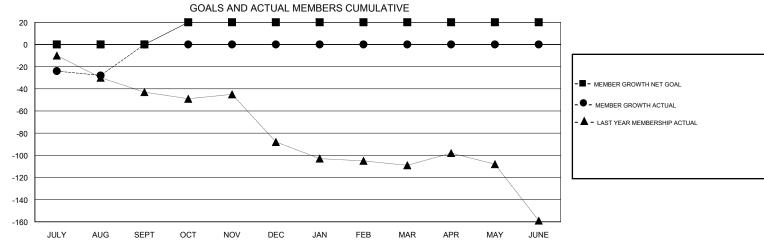
## MONTHLY MEMBERSHIP PROGRESS REPORT

## District 49 A

Results as of: 08/31/2018







DROPPED CLUBS: 0  DROPPED MEMBERS		13 CLUBS OF 38 ADDED 1 OR MORE NEW MEMBERS	GENDER DISTRIBUTION  MALE 680 (54.01%)  FEMALE 579 (45.99%)  Women Percentage Fiscal Year Goal: 49%	
DECEASED	3	CLICK HERE FOR CUMULATIVE  MEMBERSHIP DATA	TOTAL FAMILY UNIT MEMBERS	312
CLUB CANCELLED OTHER	0 58		FAMILY MEMBERS PAYING HALF	163
TOTAL	61		3020	